Sport Integrity Australia Course and Certificate Guide

All state team members seeking selection onto the NSW State Team are required to have completed the following prerequisites to be considered for selection onto the NSW State Team. These are required to be completed with the relevant certificates uploaded when completing the State Team Nomination Form.

Gymnastics NSW has a no tolerance stand to drugs in sport. Gymnastics Australia has informed all states that Sport Integrity Australia will be present at the Australian Championships and will be performing drug testing throughout the event. All gymnasts competing at an international and national level at the Australian Championships are subject to anti-doping compliance and obligations and may be tested.

In order to ensure that all team members including gymnasts, coaches and officials are prepared for the possibility of being drug tested, as well as are aware of their rights and responsibilities surrounding drug testing, Gymnastics NSW requires each state team member to complete the online "<u>Anti-Doping Fundamentals</u>". If this has been previously completed as a State Team member this does not need to be repeated. Each state team member is also required to complete the "<u>Annual</u> <u>Update 2023</u>". The Annual Update course is required to be completed each year.

Please note: There may be a slight delay when completing one course and being able to enrol in the next course. If you experience this, please wait 15-30 mins while the system updates and then try again.

All State Team members (Gymnasts, Coaches and Judges):

- Sport Integrity Australia <u>Anti-Doping Fundamentals</u>
 (All state team members are required to have completed the updated "Anti-Doping Fundamentals". "Anti-Doping Fundamentals" previously completed will still be accepted)
- Sport Integrity Australia <u>Annual Update 2023</u>

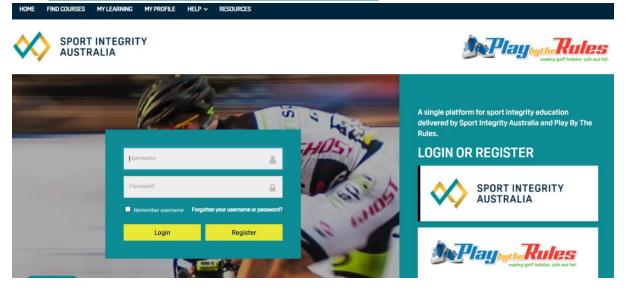
Additional for Officials Only (Coaches and Judges)

- Sport Integrity Australia <u>Competition Manipulation and Sports Betting</u>
- PBTRs Ethics and Ethical Decision Making in Sport <u>Ethical Decision Making</u> (<u>10 minute short course</u>) – please note the "Ethical Decision Making - Starter Course" does not fulfil this requirement
- Coaches only SIA Coaches Course Coaches Course



Please follow the steps below:

1. Go to https://elearning.sportintegrity.gov.au/login/index.php



- 2. Log in or Register
 - a. When registering and completing these courses, please ensure they are completed in the state team member name (e.g. gymnast name, not parent name)
- 3. From here you can either search for the course name or use the links about and in the State Team Circular
- 4. Complete the required courses
- 5. Once all required courses have been completed (2 for Gymnasts, 4 for Officials) you will need to download your certificate
- 6. At the top of the page you will see "Download Certificate"



Start Here, Go Anywhere!

7. Click "Download Certificate"

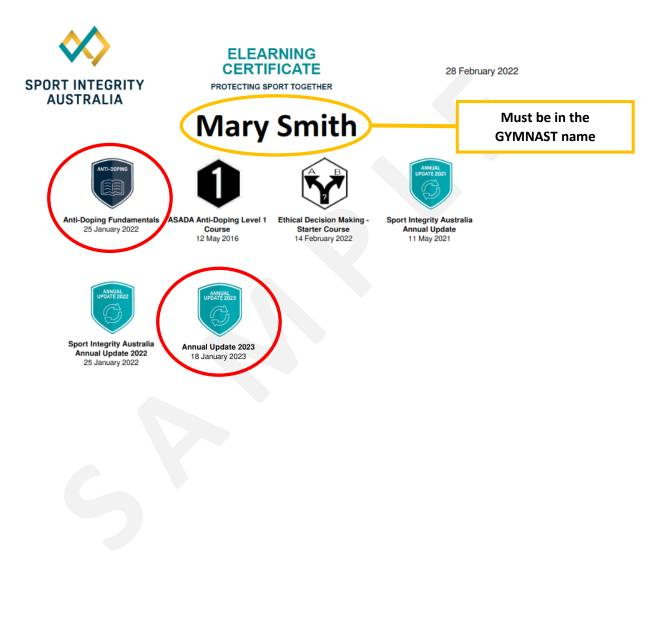


Sort badges	Alphabetically	~
Show expired badges	0	
	VIEW MY BADGES	DOWNLOAD CERTIFICATE
		Show expired badges

8. Only certificates as per the examples below are able to be accepted



Gymnast Example





David Sharpe APM OAM Chief Executive Officer



Gymnastics New South Wales Start Here, Go Anywhere!

Officials Example





David Sharpe APM OAM Chief Executive Officer



Start Here, Go Anywhere!

Flex Guide for "You've Got This: Creating a Positive Events Culture by Gymnastics Australia"

Step 1: Log into Gymnastics Online

More information about logging into Gymnastics Online

- 1. Click on the sign in link at the top of any Gymnastics Australia or State Gymnastics Association website.
- 2. You will be taken to a sign in page.

Gymnastics	ACT NSW NT OLD SA TAS VIC WA		Support Contact Sign In
Australia			Q Keyword Search
About Us News Child Safety Athletes Gymsports Partic	ipate Coach & Judge Clubs Events High	Performance Gymshop Schools	
Your new LMS is coming! Please note the LMS will be unavailable.	lable from 4pm AEDT Monday, October 19 to the m	orning of Wednesday, October 28 so we can	get things ready. More info
Sign In			
	Username		
	Password		
	☐Keep me signed in		
	Sign In		
	I don't know my username or pas	ssword	
-	ce you have signed in, please click in th	a top right hand corner	
	on the " <u>Hi, Your Name</u> " link to acces		
	Help with accessing Gymnas	tics Online	
Once you have signed in, the	ton right hand corne	or of the webnage	will display a Hi
<your name=""> link*. Please c</your>		cess Gymnastics O	niine.
	ACT NEW NT OLD SA TAS VIC WA		Support Contact 🖮 Carl 👤 HiMarney SignOu



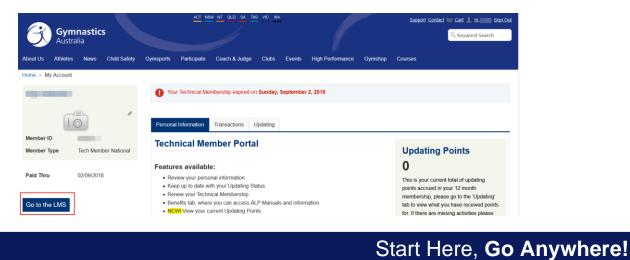
*If you are a new LMS user you will need to wait until overnight to be able to see this <Hi>

Step 2: Click the "Go to Flex (LMS)" button

3.

Your Name Link

The Go To Flex (LMS) button is located to the left of the screen.



Gymnastics New South Wales The Flex Learning Management System will open in a new tab on your browser. <u>More information about using the LMS</u>.

If you experience any issues with opening this button, we recommend logging out and <u>clearing your internet browser's cookies and cache</u>.

Upon completion you will receive an email as below which will have a copy of the certificate attached to it.







Gymnastics New South Wales

Start Here, Go Anywhere!